

Gloria Hinz



January 2019

January 2 Return to school

January 4 Lit. Lockdown - Ms. Flanagan Class

January 5, 12, 19, 26 Grosse Pointe Diamonds Girls Softball

January 7, 9, 14, 16, 23, 28 & 30 Zumba

January 7 & 28 Science Olympiad

January 8

Parcell's Counselors visit with registration packets

January 8 & 29 Staff Lighthouse January 8, 15, 22 & 29 **Boy Scouts**

January 9 & 23 **Nature Lovers Meeting**

January 9, 23 & 25 Girl Scout Troop 71293

Tier II January 10

January 10, 17 & 24 **Boy Scouts Pack 34**

January 11 Parcells Middle School's annual CHOIR Tour

January 12 Parent's Night Out

January 15 Student Lighthouse Team Meeting

The Wildlife Club January 16 & 30

January 16 **Nest Activity** January 17 S3 Meeting

January 17, 24 & 30 Choir Rehearsal - Full Choir (Grades 4 & 5)

Safety Celebration Service January 17

Townhall January 18

ES 1/2 Day AM

Professional Development PM

January 21 **MLK Day-Schools Closed**

January 22 Girl Scout Troop 74770 January 23 Yearbook Group Pictures

Girl Scout Troop 71293

TGA Golf January 24

January 25 **Lockdown Drill**

Parcell's Counselors visit helping students register

January 29 First Serve Tennis

January 29 **Special Education Consult Meetings**

School Closing Information

Here are some of the factors that are taken into consideration to close schools in Winter days:

- Actual temperature and wind chills
- Amount and type of snow
- When the snow falls, and when the snowfall is expected to end
- Ability to clear parking lots and sidewalks around school
- Freezing rain and the effect on roads, power lines and tree limbs
 All of these factors are reviewed in total, taking into account the fact that the Grosse Pointe municipalities and our facilities staff do an outstanding job of clearing streets, sidewalks and parking lots. The Manager of Building and Grounds and the Assistant Superintendent survey road conditions by driving around the district starting at 4 a.m.

Parking Lot Reminders

Parking lot drop off and pick up:
Children should be dropped off
curbside from the drop off line.
Please do not park and walk your
child through the parking lot. This
increases the risk of student injury.
We also ask that you do not drop
children off near the bike racks.
This area is intended for buses and
our handicap students. When cars
are blocking this area the buses get
backed up which negatively impacts
the drop off lane.

Thank you for your cooperation.

Reporting Absences

Please report all student absences to the office by 8:45 AM.

The attendance line, 313-432-4101, is available 24 hours a day.

VERY IMPORTANT!

Electronic devices from home are allowed in the classroom for classroom work. Students may not use devices to text or email mom, dad, friends, etc. If students are using devices for anything other than classwork, it is considered a misuse of technology and the device will be confiscated and returned to the students at the effects.

If the offense is repeated, the student code of conducted will be followed.

REMINDER



2018-2019 Ferry School Drop Off and Pick Up Procedures

FRONT

- Our pick-up and drop-off procedures worked very well in past years. We would like to thank all
 drivers who cooperated with the pick up and drop off rules. This is a very dangerous area for
 children to be unless these rules are followed.
- When dropping off, please pull in the drop off/pick up lane and pull as <u>far forward</u> as you can
 before letting your child out of the car. Please do not drive up to the front and cut in. By cutting in it
 causes weaving in and out of cars and this is an accident waiting to happen. It also disrupts the
 flow of cars pulling forward.
- Please pull as far forward as you can when picking up and dropping off. It alleviates the backup on the street. The students will walk to your car rather than the car stopping before getting directly behind the car in front of them.
- Drivers should not get out of their car. Please make sure the children are getting out on the right side so they are on the sidewalk and not in the road. This will help with the line moving quickly to let more cars in the drop/pick up lane.
- We encourage you to refrain from cell phone use when dropping off and picking up your children.
- If you are late dropping off and the bell has rung, please drop your child off closer to the flagpole. They can enter the doors by the bike rack. *All other doors are <u>locked</u> for security reasons.*
- If you are late picking up and your child/children and they are not outside, we have walked them to the office to wait. We don't want to leave any children out unattended. Please park and come in to get them.
- There is no stopping, standing, or parking by the yellow curb at the end of the drop off lane. There is a fire hydrant there and it is a law to keep it free from traffic.
- Please do not use the driveways as a turn around. This blocks more traffic and we need it to flow.
- If you need to get out of your car, please park by the field past the yellow curb/fire hydrant.

PARKING LOT

- The parking lot is a designated drop-off/pick-up zone. The entrance is at the NORTH end of Ferry school's property and the exit is at the SOUTH end. When you enter, please pull as far forward as possible to keep traffic moving. Your child will be escorted to your car. There is no need to get out.
- Parents of special needs students with a yellow card indicating a physical disability may pull to the
 front of the line behind the buses and in front of the cars lined up (space #1). If there is no space
 available please use the handicap spots. Do not create a second lane. This creates a traffic
 backup in the parking lot.
- We encourage you to refrain from cell phone use when dropping off and picking up your children.

- You may enter the lot ONLY from southbound Morningside. You will NOT be allowed to turn left into the driveway from northbound Morningside from 8:00am-9:00am and 3:00pm-4:00pm.
- When exiting the lot, the right lane is for turning RIGHT and the *LEFT* lane is for turning left.
- If you are coming into the building, we ask that you not walk through the parking lot with your child during drop off and pick up times. Please join the drop off line, leave your child with one of the adults outside, then park your car. Again, this is for the safety of the children.

STOPPING, STANDING, PARKING

- You may stop and stand in "No Parking" areas ONLY when dropping off or picking-up your child. If you leave your vehicle, you are "PARKED" and are subject to being ticketed. As always, fire routes are NOT to be used for stopping, standing, or parking. Officers will be patrolling the area in marked and unmarked police vehicles, recording license plates of violators and mailing tickets to registered owners (This method is used so that officers don't create more congestion by having to detain violators to issue citations personally).
- We would like you to continue to pull as far forward as possible in the cutout area.
 Kindergarten students will be escorted to your car. Please do not pull into driveways to turn around. It causes congestion and is a danger to our students. Please proceed around the block to get to your destination.

CROSSWALKS

As always, we encourage you to drop-off and pick-up your child in areas other than the heavily congested vicinity of the school. Try using Roslyn west of Wedgewood or even Hampton as safe alternatives. The crossing guards at either Wedgewood/Roslyn or Morningside/Roslyn will be there to safely cross your child. On the back of this letter is a map designating suggested drop-off/pick-up zones based upon where students enter and exit the building. Thank you for your cooperation in helping make the Ferry School area safer for the students.

WALKERS

• Please do not cross in front of the parking lot entrance or exit. Use the sidewalk that goes around the parking lot. The sidewalk was designed to keep children away from entering and exiting traffic.

BIKERS

• Bikers should use the sidewalk across the street from the school. Walk your bike on school property, cross with the crossing guard. Once you are across the street, you may ride your bike where foot traffic is not so heavy.

The patience, smiles and waves make our jobs easier! The staff is here for your children's safety and to help the pick up and drop off procedure go smoothly.

MAP

Attached is a map designating drop-off/pick-up zones based upon where students enter and exit the building. *Thank you for your cooperation in helping make the Ferry School area safe for our students.*

Grade Level Entry and Exit Doors

Distinguished service

The Board of Education recognized 12 employees of the Grosse Pointe Public School System for their distinguished service.

Honored at the regular meeting of the board Nov. 12, were, front row from left, Kate Sharp, Mason Elementary School clerk; Michele Stopinski, a paraprofessional at Barnes Early Childhood Center; Mary Lapish, attendance clerk at Brownell Middle School; Mary Ann Magill, primary music teacher at Ferry and Kerby elementary schools; Mary Tocco, secretary to Principal Kate Murray at Grosse Pointe North High School; and Angela Whateley, second-grade teacher at Poupard Elementary School. Back row, Andrea Gruenwald, life skills teacher at Parcells Middle School; Michelle Kramer, computer lab technician at Maire Elementary School; Michael Novitke, member of the custodial staff at Brownell; Linda Schultz, secretary to Principal Moussa Hamka at Grosse Pointe South High School; Elizabeth Wang, first-grade teacher at Monteith Elementary School; and Denise Sharples, executive assistant in the central office at 389 St. Clair.

Sharples was recognized for her exemplary service in a surprise announcement. As Sharples is the behind-the-scenes organizer of events like the distinguished service employee recognition, keeping her selection under wraps was a challenge, according to Rebecca Fannon, community affairs manager, who supported Superintendent Gary Niehaus's nomination.





From January 7 to February 8, the students will take the NWEA Winter Test

Students can try <u>Practice Tests</u> to become familiar with the types of questions and tools available in actual MAP Growth tests. Practice

Test specifics:

Available in any supported device and all supported browsers, except Internet Explorer

- Available for multiple grades and subjects
- About 5 questions, depending on the grade
- Not adaptive and no score
- No proctor setup needed

To Access Practice Tests:

- 1. Start students from either location:
 - Practice Test Website: practice.mapnwea.org
 or –
 - NWEA secure browser: Click Try the Practice Test from the log-in page.

Note: Do not use Internet Explorer.

- 2. Complete the generic log-in:
 - Username = grow
 - \circ Password = grow
- 3. Select the options for grade, subject, language, and test.
- 4. If needed, select the Text-To-Speech checkbox.

Note: When students use Text-to-speech tools, the Highlighter and Eraser are disabled, and vice-versa.



Practice Test

Login Information:

Username: grow

Password: grow

OPEN PRACTICE
TEST





Elementary Bell Schedule for 2018-19

- 10			-
-	IVAT	0 14 E 4	day
	 LL LL	_	

9:05 a.m. Entry Bell

9:10 a.m. AM Instruction Begins

11:56 a.m. Lunch Bell

12:44 p.m. Lunch Dismissal Bell

12:46 p.m. PM Instruction Begins

3:38 p.m. Dismissal Bell

PLC Mondays

September 10, 17, 24

October 1,8,15,22,29

November 5,12,19,26

December 3,10,17

January 7,14,21,28

February 4,11,25

March 4,11,18,25

April 1,8,15,22,29

May 6,13,20

June 3,10

Tuesday - Friday

8:20 a.m. Entry Bell

8:25 a.m. AM Instruction Begins

11:36 a.m. Lunch Bell

12:24 p.m. Lunch Dismissal Bell

12:26 p.m. PM Instruction Begins

3:38 p.m. Dismissal Bell

Service Safety Hours

Mondays

8:50 - 9:05 am (tardy @ 9:10 am) Mornings

3:35 - 3:50 p. (leave class at 3:30 pm)

Dismissal

Tuesday - Friday

8:10-8:20 am (tardy @ 8:25 am) Mornings

3:35 - 3:50 pm (leave class @ 3:30 pm)

Dismisssal

Morning Announcements

Monday 9:15 am

Tuesday - Friday 8:30 am

AM ½ Day Bell Schedule

8:20 am Entry Bell

8:25 am AM Instruction Begins

11:36 am Dismissal Bell



Leaderin Me

FAMILY NEWSLETTER

By Dr. John and Jane Covey



Community Volunteerism

During the holiday season, many families look for ways to help others in need.

If your family's time is limited, consider just one or two projects a year and make them a family tradition (for example, making and donating gift baskets to care facilities for the elderly around the holidays). Why should your family lend a helping hand?

- It feels good
- It strengthens your community
- It can strengthen your identity as a family

What can children learn from volunteering?

- A sense of responsibility-children learn about commitment, to be on time, do their best, and be proud of the results.
- One person, one family can make a difference—children learn that they and their family can have an impact on someone or something else.
- The benefit of sacrifice—children learn that there are important things besides themselves.
- Cooperation and unity-children learn that working together as a family can unite the family and that two heads are better than one.
- Job skills-children learn about fields that may help them decide on future careers.
- How to fill idle time wisely-children learn to use time to help others.

Ultimately, children learn that we're all responsible for the well-being of our communities. Whatever community service you choose, your community and your family will benefit.

Welcome to our Ferry visual arts gallery on Artsonia. Thank you for visiting and supporting the arts. The money generated through Artsonia will help purchase art supplies for your student! Please enjoy.

THE ART ROOM



































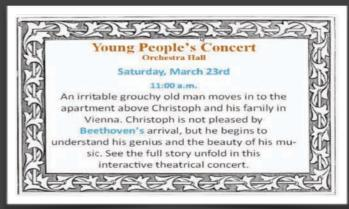


Some exciting concerts presented by the Detroit Symphony Orchestra are coming up this year that your children are sure to enjoy!

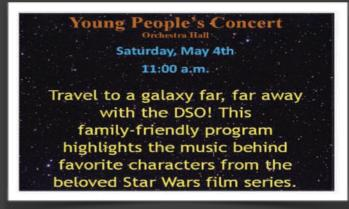
The concerts are designed with young people in mind and are usually about an hour long and feature high-interest music. (see below) Tickets sell out quickly, so you are encouraged to act quickly if you wish to take advantage of this opportunity.

Please follow this link for more information: <u>DSO Young People's Family Concerts</u>











Our mission is to celebrate and grow our love of nature and inspire others to do the same.

This year Mrs. Lassiter has 2 Nature Clubs that meet at lunch.

THE NATURE LOVERS (only 2nd graders from her class) will meet at lunch in room 120 on the following dates:

Jan.	23	Mar. 20	May 8
Feb.	6	Apr. 10	May 22
Mar.	6	Apr. 24	June 5

THE WILDLIFE CLUB (2nd, 3rd, 4th, and 5th graders from other classes) will meet at lunch in room 120 on the following dates:

Jan. 16	Mar. 13	May 1
Jan. 30	Mar. 27	May 15
Feb. 27	Apr. 17	May 29
		June 5

So far this year we have had a scavenger hunt in Ferry's Nature Center and made painted leaf prints using leaves from the Ferry Forest. Upcoming projects include making bird feeders, planting flowering bulbs, and making animal and bird posters.















The Nature Lovers and the Wildlife Club planted daffodil bulbs in the nature center. We learned about the depth and spacing for planting. We packed the soil down well to prevent our squirrel friends from using them for food! Watch for them to bloom in the spring!

We also began a project to study the animals that live in Ferry's Nature Center. Using animal trading cards from the Michigan Department of Natural Resources, we figured out some of the possible inhabitants. They include cottontail rabbits, fox squirrels, American toads, eastern garter snakes, little brown bats, field mice, and a variety of birds. Mallard ducks have also been seen using our tiny pond and nesting in the spring. Our next step is to do some research on these animals and then create informational posters to share with other Ferry students.

Mrs. Lassiter

Coordinator of the Nature Clubs

THANKYOU!



A BIG THANK
YOU TO ALL THE
FERRY FAMILIES
AND STAFF FOR
DONATING TO
THE HOMELESS
ANIMALS AT THE
ANIMAL SHELTER.



THE ANIMALS THANK EVERYONE!

Detroit Dog Rescue needs your empty paper towel/toilet paper tubes and newspapers! We use those empty tubes and newspaper to wrap treats for the shelter dogs to open - keeps them engaged, enriched and allows them a bit of fun during their stay at DDR. There is a large box in the front hallway near the big Leader in Me sign for your contributions. Thank you for your support!







Kids Club Program

KIDS CLUB WORKED ON A FUN PROJECT ENTERING OUR SNOWMAN INTO A CONTEST WITH ALL THE OTHER EIGHT ELEMENTARY SCHOOLS.



WISH US LUCK, IF WE WIN, WE GET A NEW TOY FOR A PROGRAM!




From your Elementary Library Media Specialists

December 2018
Volume 7 Issue 4

Please enjoy this month's educational, informational, and entertaining websites and apps—"digital picks"--selected by the Elementary Library Media Specialists for the families of the Grosse Pointe Public Schools. We hope you find our reviews helpful, and welcome your suggestions.



<u>Stack the States</u> is a U.S. geography game that helps reinforce learning around state information. Kids can study the information first, using included state "flash cards," or they can dive in and learn by trial and error. Age 8+. Available for iPhone, iPad, iTouch. Cost is \$2.99.



Sesame Street is a website that is a fun, safe, and educational place for kids to play and learn. Parents can set up playlists of videos and games that even pre-readers can navigate through. Downloadable podcasts allow parents to take shows on the road -- or just watch them later. The PlaySafe feature available on some browsers allows parents to lock a playlist or game page so that kids left to play on their own can't get to other Web sites. Available online. Cost is free.



<u>Preschool Puzzle Town</u> is an app from Highlights with five different types of puzzles geared at preschoolers. There are the classic hidden picture puzzles that Highlights is known for, and lots more: a matching game, a picture puzzle, mazes, and difference-finding. Age 3+. Available for iPhone, iPad, iTouch and Android. Cost \$2.99/month.

Elementary Library Media Specialists

- Danielle Gostomski
- Amy Hermon
- Sherry Martin
- Cheryl Quinlan
- Rachel Walpole





News from Grosse Pointe Public Schools

Schoology Update



Schoology is now available for staff and students in the district!

Schoology is the new Learning Management System (LMS) that will

allow staff, students, and parents to be able to access instructional material, class announcements, grades (secondary only), and assignments throughout their courses.

You can access Schoology by going to: gppss.schoology.com

Your account name and password is the same as your network username and password



Family Home Login Guide

Grosse Pointe Public School System uses Clever as a convenient way for students to access many of our learning applications in one place including Lexia. Clever also serves as a home to bookmark frequently used digital resources.

Step 1

a.) Access our district portal at https://clever.com/in gppss from your preferred internet browser.

or

b.) Download and access Lexia Core 5 app and the Clever app available in the iTunes store. Once the app is downloaded, you will have to enter in

your child's teacher's email address. Once complete, click on "log in with Clever".

Step 2

Login to Clever with one of these options:



District Partnerships





HAPPY HOLIDAYS!